Tapware Jour Selection guide

Shopping for tapware can feel overwhelming, but we're here to make it easy.

Use this handy shopping list to simplify the process.

It's designed to be used once per room

*if you are doing 4 bathrooms, you will fill it out 4 times.

How to Use This Guide:

- 1. Pick your room (bathroom, kitchen, etc.)
- 2. Choose your favorite finish
- 3.Go through each section and tick off what you need
- 4. Write down how many of each item you want

DESIGN TILES

CELEBRATING 25 YEARS

ROOM:


Pick Your Finish choose one

Chrome Brushed Brass Matte Black Warm Brushed Nickel Gun Metal Brass Bronze

DESIGN TILES

CELEBRATING 25 YEARS

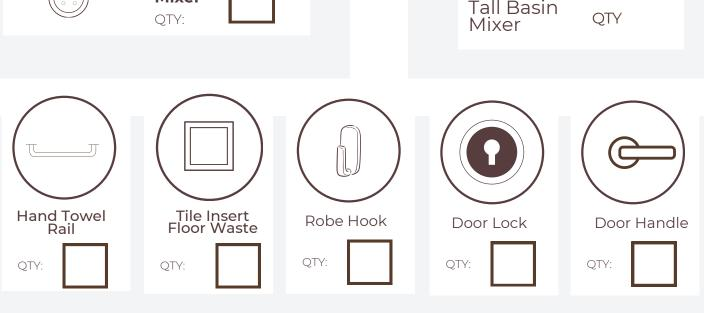
Area: Basin/Vanity



Which do you prefer for your basin or vanity: an out-of-wall spout, a short basin mixer, or a tall one?









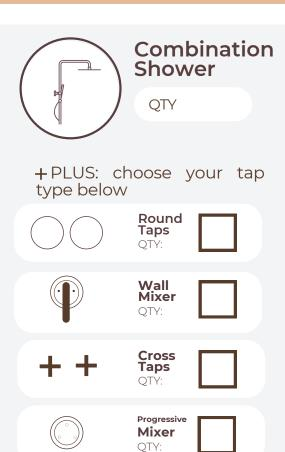


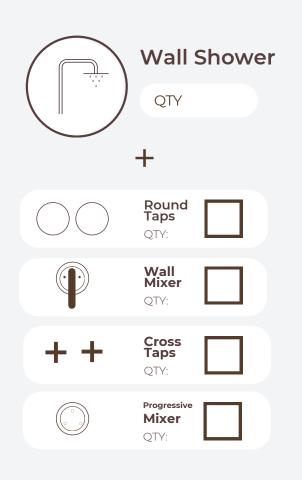


Grea: Shower

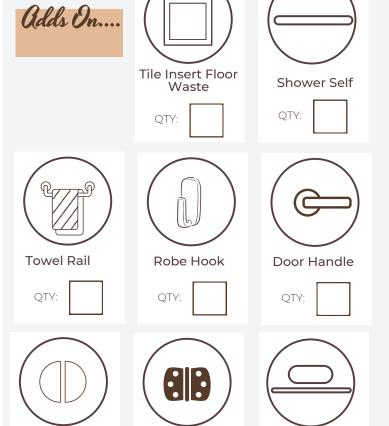
DESIGN TILES

CELEBRATING 25 YEARS









Shower Hinge GLass to Glass

QTY:

Soap Self

QTY:

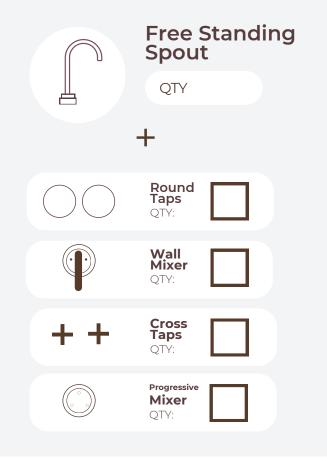
Shower Glass Clamp

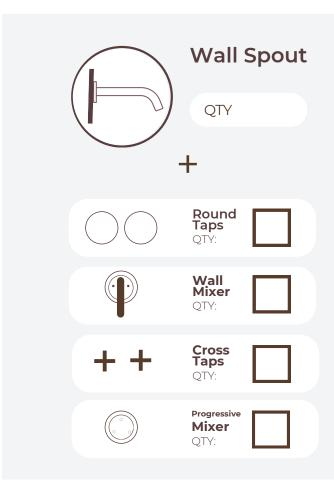
QTY:

area: Bath

DESIGN TILES

CELEBRATING 25 YEARS

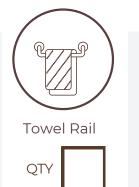


















Area: Kitchen & Laundry

DESIGN TILES

CELEBRATING 25 YEARS



Pullout Kitchen Mixer

QTY



Round Kitchen Mixer

QTY



Kitchen Sink Basket

QTY

Area: Mirrors



Arch Mirror

QTY



Rectangular Mirror

QTY



Oval Mirror

QTY

Area: Doors



Door Handle

QTY



Door Lock

QTY

Area: Basins



Rectangular Basin

QTY



Square Basin

QTY



Round Basin

QTY



QTY







BOOK A FREE CONSULTATION TODAY

DESIGN TILES

CELEBRATING 25 YEARS

www.designtiles.com.au